





ULTRA-LIGHT ENERGY-EFFICIENT SOLUTIONS



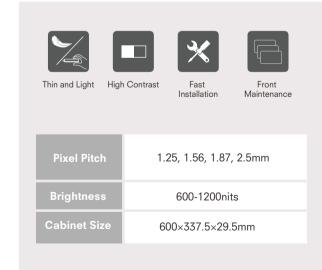
WK series, a digital LED display designed by INFiLED for indoor fixed installation, is characterized by ultra-light, energy-saving, high resolution. With a 16:9 panel ratio and a high refresh rate of 3840Hz.

The WK series is equipped with a superior heat dissipation system on its back, to support the long-term efficient operation of the screen; besides, it has a neat internal circuitry design that makes it easier for workers to connect each LED module.

This series is ideal to install in a variety of scenarios including command centers, conference rooms, and subway stations.

A great energy-efficient display solution, well-designed ultra-light screens.

Indoor applications








KEY FEATURES

High definition



A panel ratio of 16:9 combined with fine pixel pitch allows the setup of Full HD resolution displays to be achievable.

Ultra-light

The weight of each WK cabinet is less than 5 kg.

Energy-efficient

Maximum power consumption≤150W/panel Average power consumption≤50W/panel

Reliable configuration


The backup power and dual signal loop guarantee the LED screen performs stably.



KEY FEATURES

Excellent cooling

Rapid cooling in the central control, with improved cooling efficiency and a longer lifespan of the display



Install solution



Features an edge thickness of 29.5mm, and the combined thickness is only 37mm when mounted with the slimline floating bracket.

Easy maintenance

Modules can be installed directly into the frame without wiring.

The innovative vacuum suction tool for easy front maintenance.



SPECIFICATIONS

Model Number	IL-FISS-IRWK1.25	IIL-FISS-IRWK1.56	
Pixel Pitch	1.25mm	1.56mm	
Physical Density	640,000pixels/m ²	409,600pixels/m²	
LED Arrangement	3 IN 1 SMD	3 IN 1 SMD	
Module Dimensions	300x168.75mm (11.8x6.64in)	300x168.75mm (11.8x6.64in)	
Module Resolution	240x135pixels	192x108pixels	
Cabinet Dimensions	600*337.5*29.5mm (23.62x13.29x1.16in)	600*337.5*29.5mm (23.62x13.29x1.16in)	
Cabinet Resolution	480×270pixels	384×216pixels	
Cabinet Weight	4.9kg(10.8lb)	4.9kg(10.8lb)	
Brightness	600nits	700nits	
Max Power Consumption	150w/ Panel	100w/ Panel	
Avg Power Consumption	50w/ Panel	33w/ Panel	
Viewing Angle	160°/160°	160°/160°	
Operating Power Source	100-240V AC, 50/60Hz	100-240V AC, 50/60Hz	
Operating Temperature	-10°C~+45°C	-10°C~+45°C	
Refresh Rate	3,840Hz	3,840Hz	
IP Rating	IP30	IP30	
Signal Input Source	DVI,HDMI, DP, SDI	DVI,HDMI, DP, SDI	
Verification	CE, RoHS,FCC,ETL,REACH	CE, RoHS,FCC,ETL,REACH	

Model Number	IL-FISS-IRWK1.87	IL-FISS-IRWK2.5
Pixel Pitch	1.87mm	2.5mm
Physical Density	284,444pixels/m ²	160,000pixels/m²
LED Arrangement	3 IN 1 SMD	3 IN 1 SMD
Module Dimensions	300x168.75mm (11.8x6.64in)	300x337.5mm(11.81×13.29in)
Module Resolution	160x90pixels	120x135pixels
Cabinet Dimensions	600*337.5*29.5mm (23.62x13.29x1.16in)	600*337.5*29.5mm (23.62x13.29x1.16in)
Cabinet Resolution	320×180pixels	240x135pixels
Cabinet Weight	4.9kg(10.9lb)	4.9kg(10.8lb)
Brightness	800nits	800nits
Max Power Consumption	140w/ Panel	140w/ Panel
Avg Power Consumption	46w/ Panel	46w/ Panel
Viewing Angle	160°/160°	160°/160°
Operating Power Source	100-240V AC, 50/60Hz	100-240V AC, 50/60Hz
Operating Temperature	-10°C~+45°C	-10°C~+45°C
Refresh Rate	3,840Hz	3,840Hz
IP Rating	IP30	IP30
Signal Input Source	DVI,HDMI, DP, SDI	DVI,HDMI, DP, SDI
Verification	CE, RoHS,FCC,ETL,REACH	CE, RoHS,FCC,ETL,REACH



Shenzhen HQ | Barcelona | Dubai | Rotterdam | Los Angeles | Kuala Lumpur

For more information, contact: info.emea@infiled.com



KEY FEATURES

Full HD Set



Our WK series Full HD sets are available in a range of options:

WK 1.25 / WK 1.56/ WK 1.87/ WK 2.5

Each set comes with a comprehensive package that includes:



Vacuum Suction Tool



Wall Mounting brackets system



Outer Frame surrounding the screen



Novastar MCTRL 600 controller



5% Spare

Single package

All components are thoughtfully packaged onto a single pallet/box and are appropriately labeled.

This packaging design ensures easy handling and efficient warehousing for both incoming and outgoing shipments.

